

TSXV: AZM OTCQX: AZMTF

A Leading Multicommodity Explorer

ADVANCING THE ELMER GOLD DISCOVERY

October 2022



Forward-looking Statements

Except for the statements of historical fact contained herein, the information presented in this presentation constitutes "forward-looking statements" within the meaning of the United States Private Securities Litigation Reform Act of 1995 and "forward-looking information" within the meaning of applicable Canadian securities laws (together, "forward-looking statements") concerning the business, operations, plans and condition of Azimut Exploration Inc. ("Azimut"), and no assurance can be given that the estimates and assumptions will be realized. Forward looking statements are statements that are not historical facts and are generally, but not always, identified by the words "expects", "plans", "anticipates", "believes", "intends", "estimates", "projects", "potential", "scheduled" and similar expressions or variations (including negative variations), or that events or conditions "will", "would", "may", "could" or "should" occur including, without limitation, the view on the quality and the potential of its assets. Although Azimut believes the expectations expressed in such forward-looking statements are based on reasonable assumptions, such statements involve known and unknown risks, uncertainties and other factors and are not guarantees of future performance and actual results may accordingly differ materially from those in forward looking statements.

Azimut cautions that forward-looking statements involve known and unknown risks, uncertainties and other factors which may cause the actual plans, results, performance or achievements of Azimut to differ materially from any future plans, results, performance or achievements expressed or implied by the forward-looking statements. Such factors include, among others, mineral resources, total cash, administrative costs of Azimut differing materially from those anticipated; exploration expenditures differing materially from those anticipated; risks related to operations; risks related to the holding of mineral properties; risks related to partnership or other joint operations; actual results of current exploration activities; variations in mineral resources; delays in obtaining governmental approvals or financing or in the completion of exploration or development activities; uninsured risks; regulatory changes, defects in title; availability of personnel, materials and equipment; performance of equipment and processes relative to specifications and expectations; unanticipated environmental impacts; market prices; technological risks; capital requirements and operating risks associated with the operations or an expansion of the operations; fluctuations in metal prices and currency exchange rates; cash resources; inability to successfully complete new exploration or development projects, planned expansions or other projects within the timelines anticipated; adverse changes to market, political and general economic conditions or laws, rules and regulations; changes in project parameters; the possibility of cost overruns or unanticipated costs and expenses; accidents, labour disputes, community and stakeholder protests and other risks of the mining industry and risk of an undiscovered defect in title or other adverse claim. For additional information on risks, uncertainties and assumptions, please refer to Azimut's filings with the securities authorities, which are available on SEDAR at www.sedar.com. Although Azimut has attempted to identify important factors that could cause actual plans, actions, events or results to differ materially from those described in forward-looking statements, there may be other factors that cause plans, actions, events or results not to be as anticipated, estimated or intended. There can be no assurance that forward-looking statements will prove to be accurate, as actual plans, results and future events could differ materially from those anticipated in such statements. Accordingly, readers should not place undue reliance on forward-looking statements. In addition, forward-looking information herein is based on certain assumptions and involves risks related to the business and operations of Azimut. Forward-looking information contained herein is based on certain assumptions. Although Azimut has attempted to identify important factors that could cause plans, actions, events or results to differ materially from those described in forward-looking statements in this presentation, there may be other factors that cause plans, actions, events or results not to be as anticipated, estimated or intended. Azimut undertakes no obligation to update any of the forward-looking statements in this presentation, except as required by law.



A Leading Explorer in Quebec

WHAT SETS US APART?

Quality Exploration Portfolio

Largest claim holder in Quebec for Gold, Copper, Nickel

Elmer Discovery Flagship Gold Project 100% owned

AZtechMine™ Predictive modelling that works

ADVANCING A MAJOR GOLD DISCOVERY

AZIMUT EXPLORATION | TSXV: AZM | OTCQX: AZMTF

3

Corporate Highlights

THE RIGHT INGREDIENTS FOR SUCCESS

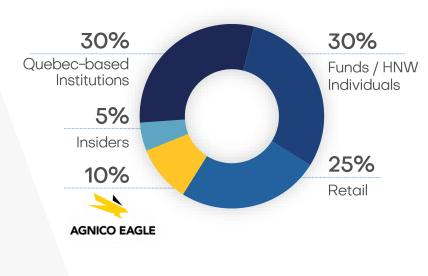
Capital Structure

Working Capital	C\$19.1M
Shares Outstanding	79.3M F/D: 85.9M
Share Price	CŞ0.61 52-week H/L: C\$2.08 / C\$0.57
Market Cap	C\$50M

Working Capital as at May 31, 2022 / Shares Outstanding as at September 09, 2022

- Track record of low dilution and stewardship of capital
- Significant upside potential on a per share basis

Share Ownership



- Long-term shareholder support
- ▲ Aligned interests
- Small float

Analyst Coverage



- Increasing investor recognition
- Independent vesting



AZIMUT EXPLORATION | TSXV: AZM | OTCQX: AZMTF



Quality Portfolio

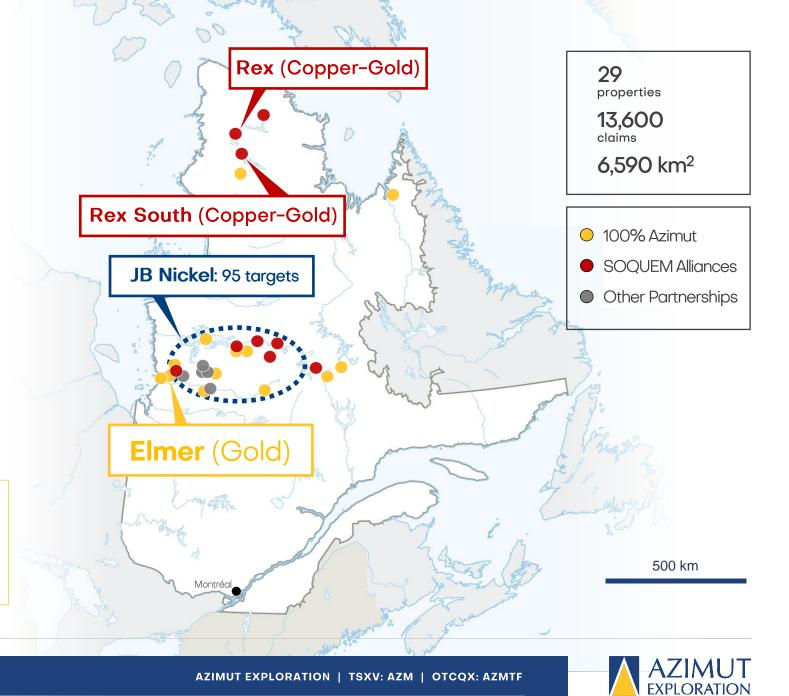
A LEADING POSITION IN A **STABLE JURISDICTION**

▲ 29 properties for 6,590 km²

- ▲ Strategic commodity exposure
 - ▲ Gold
 - Copper
 - Nickel

▲ Funding and partnerships in place for significant exploration activities

Main focus is the 100% owned, flagship **Elmer Gold Discovery**





Elmer Gold Discovery

1151

the state of the state of the state

Patwon Gold Zone Discovery Outcrop

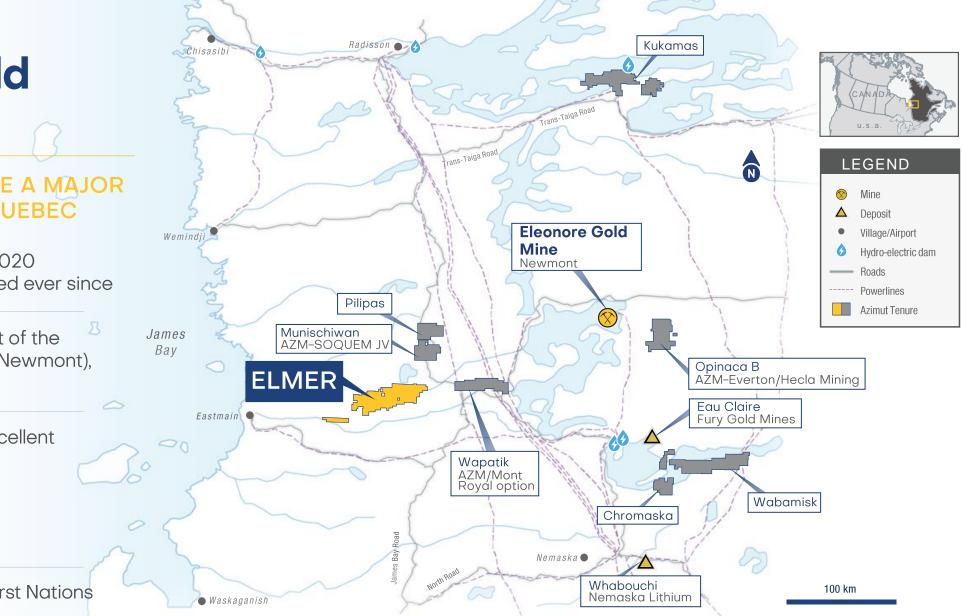
blok like alder be day

Elmer Gold Project

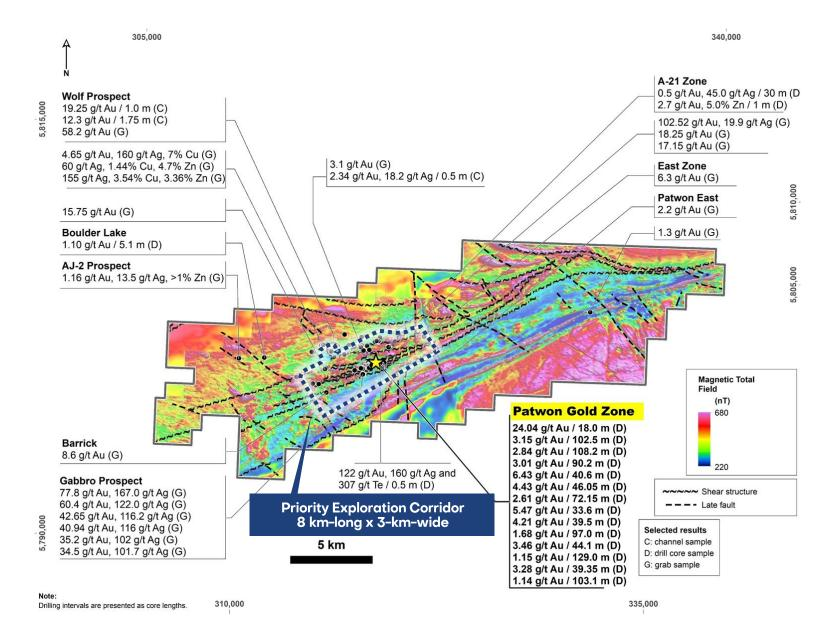
POSITIONED TO BE A MAJOR GOLD ASSET IN QUEBEC

- Drilling discovery in 2020 Aggressively advanced ever since
- ▲ Located 100 km west of the Eleonore Gold Mine (Newmont), James Bay Region
- Close proximity to excellent infrastructure
 - Paved highways
 - Powerlines
 - Airports

▲ Support from Cree First Nations







Elmer Property

JAMES BAY REGION, QUEBEC

Large scale project: **35 km** of highly prospective greenstone belt

Work to date has been focused on Patwon discovery

8 km x 3 km priority corridor defined





8

Excellent Results to Date

BEST INTERSECTIONS OVER A 600 M STRIKE AND 800 M DOWN DIP

	True Thickness	Depth
24.04 g/t Au over 18.0 m	17.1 m	– 240 m
3.15 g/t Au over 102.5 m	62.6 m	– 30 m
2.84 g/t Au over 108.2 m	63.7 m	– 50 m
3.01 g/t Au over 90.2 m	82.7 m	– 170m
6.43 g/t Au over 40.6 m	38.2 m	– 310m

A Major New Gold Discovery





2022 Exploration Objectives

CLEARLY DEFINED GOALS FROM >30,000 M OF DIAMOND DRILLING

Patwon Gold Zone:

Delineation of a maiden NI 43-101 compliant gold resource

 \rightarrow Crystallizing the value of the Patwon Gold Zone

Camp-scale Exploration:

Defining and drill testing **additional mineralized zones**

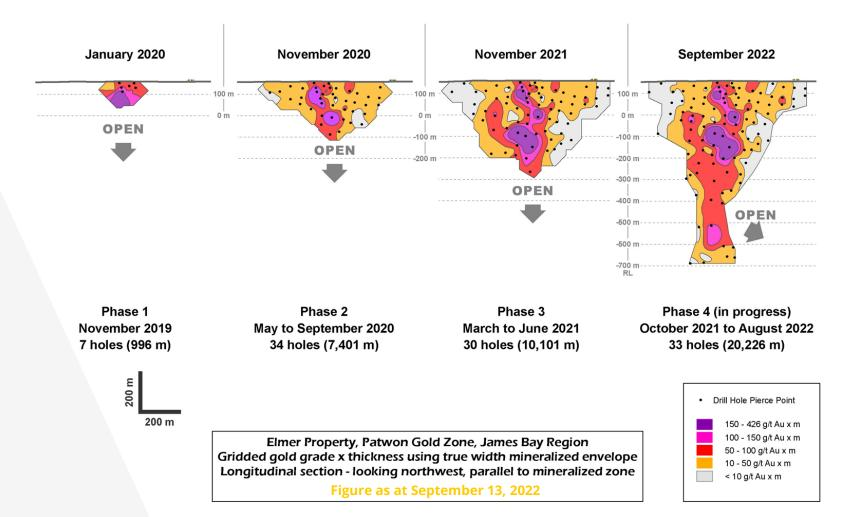
 \rightarrow Outlining the true potential of the Elmer Gold Project



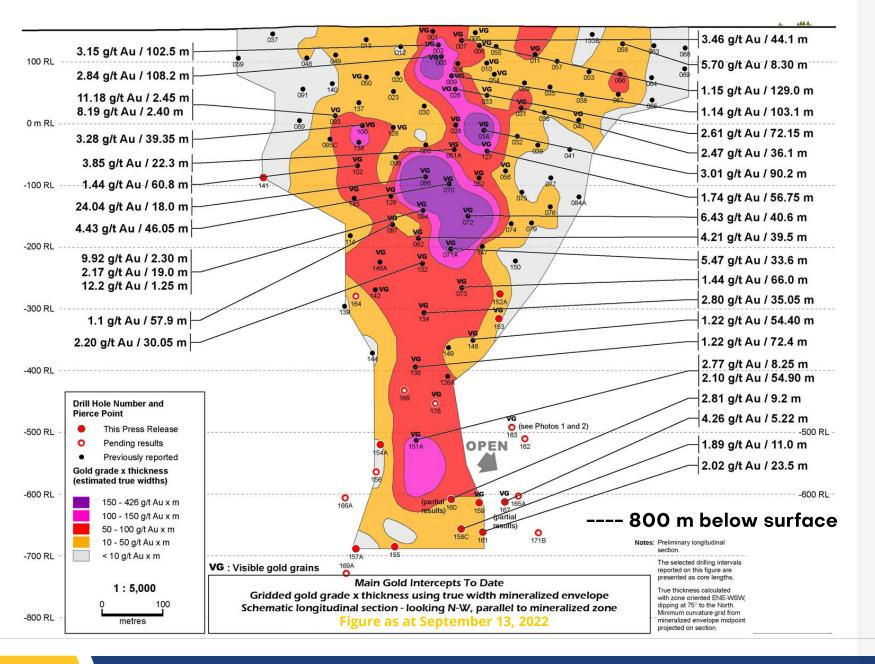
An Orebody in the Making

FOLLOWING PREDICTABLE AND STRONG GOLD MINERALIZATION

- Significant progress since initial discovery in 2020
- ~48,000 m drilled in 115 holes
- Known mineralization consistently expanding with drilling





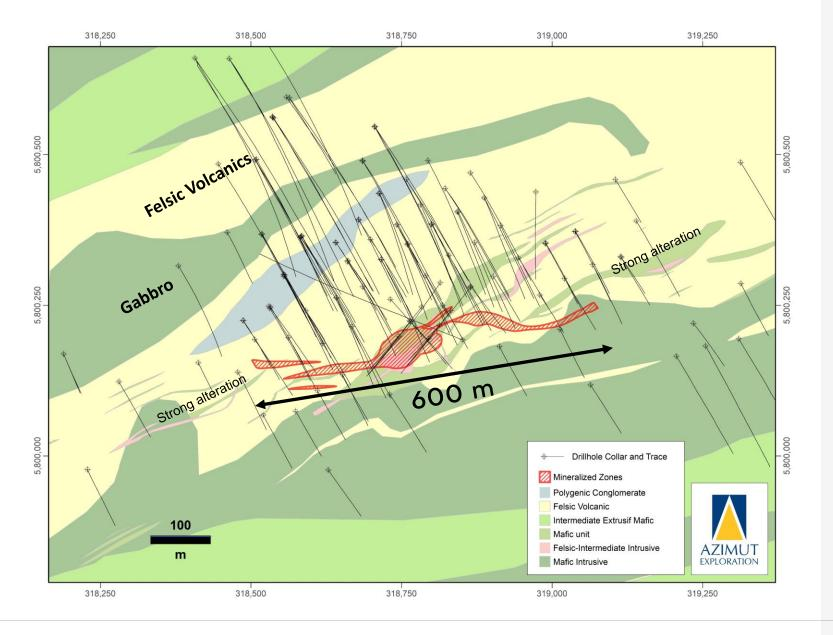


 Wide zones of gold mineralization with a continuous core zone (>50 GT factor)

Minimum 800 m vertical depth

- Mineralization remains open laterally and to depth
- Additional 3,000m of drilling planned to test extension potential in first 400m from surface





From Discovery to Maiden Resource

DEFINITION OF A CONSISTENT AND MINERALIZED BODY

Drilling to date has defined a significant mineralized body:

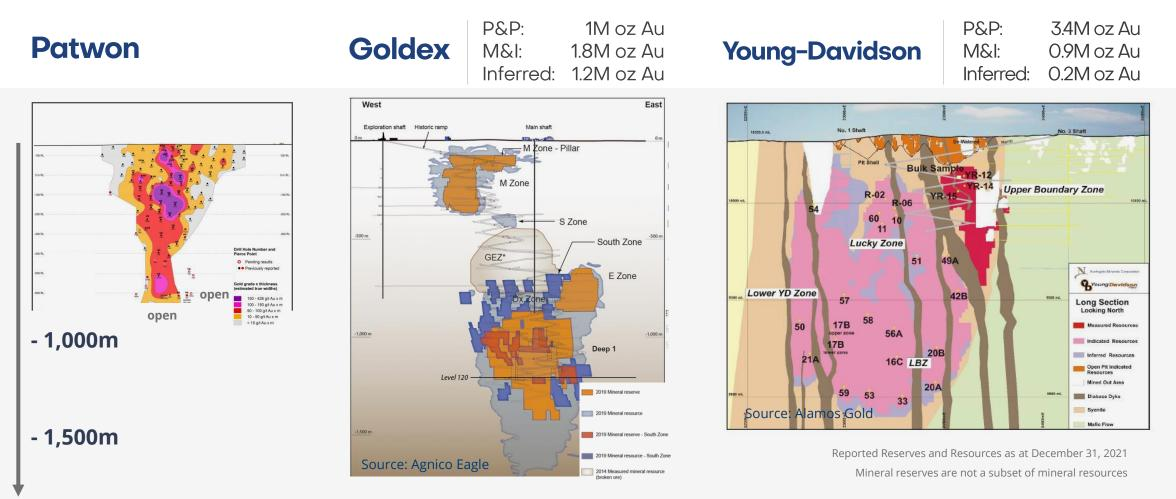
Strike length	600 m
Vertical extent	800 m
Average true width	35 m (up to 82 m)
	(up to 62 m)

Excellent initial metallurgical results: combined gravity and cyanide leaching yields up to 94% gold recovery



Strong Growth Potential

OROGENIC DEPOSITS HAVE SIGNIFICANT POTENTIAL VERTICAL EXTENT





Patwon Gold Zone

A UNIQUE SET OF POSITIVE CHARACTERISTICS

Geometric Continuity

Outstanding geometric continuity from surface and down to 800 m

Wide Mineralized Envelope

Wide mineralized envelope (>2 g/t Au) including consistent high-grade zones (>5 g/t Au)

Excellent Gold Recoveries

Excellent gold recoveries (up to 94%)

Exploration Upside

Mineralization remains open at depth and along strike

Open Pit and Underground

Potential for combined open pit and bulk underground mining

No Structural Complexity

No structural complexity, no folding, no crosscutting dykes

Accessible Infrastructure

Good access to infrastructure (roads and powerlines)

Leading Jurisdiction

Quebec is a leading jurisdiction for mining projects

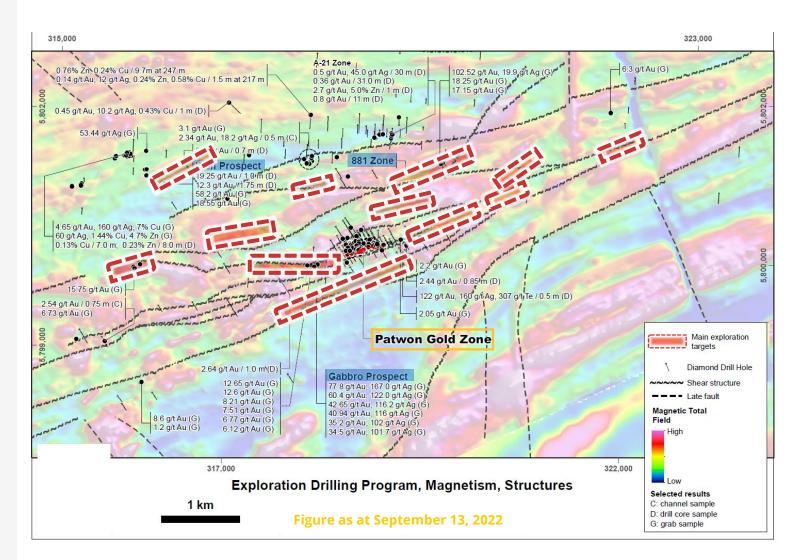
AZIMUT EXPLORATION | TSXV: AZM | OTCQX: AZMTF



Camp-Scale Exploration Upside

REPRODUCING THE PATWON'S SUCCESS

- Greenstone orogenic deposits rarely occur in isolation
- Largely underexplored property, with evidences of an extensive shear-related gold bearing system
- 12 priority sectors identified along strike and subparallel to Patwon
- > 8,000 m of diamond drilling ongoing

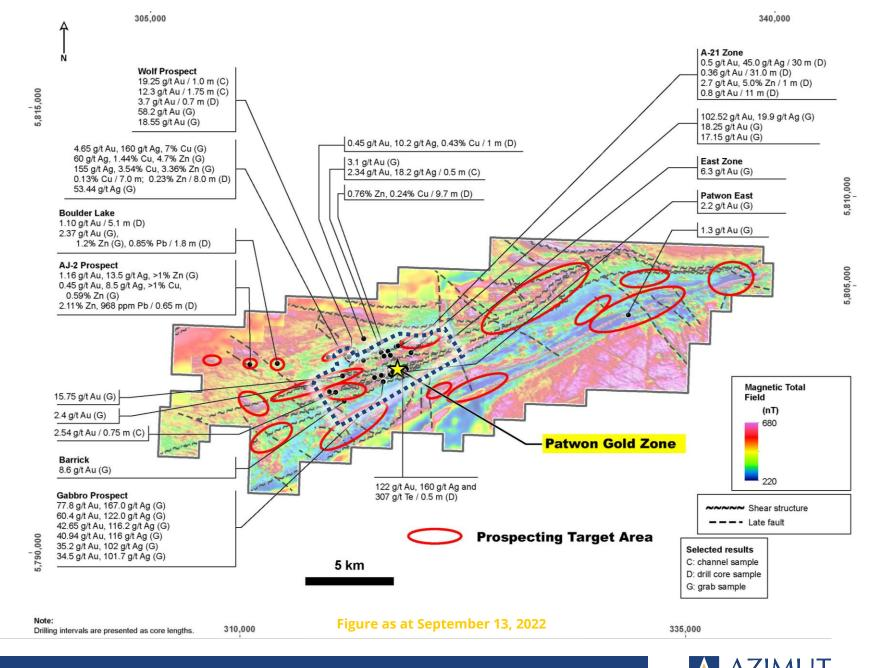




Prospecting Program

UNCOVERING POTENTIAL ATTRACTIVE ZONES ALONG 35-KM-LONG TREND

- District targets under review
- New mineralized prospects identified
- Targets have a distinctive silverbismuth-tellurium-tungsten
 "Patwon-style" footprint, well correlated with the gold content



EXPLORATIO

Additional Exploration Activities

Wapatik - Maiden Drill Program

Wapatik Project

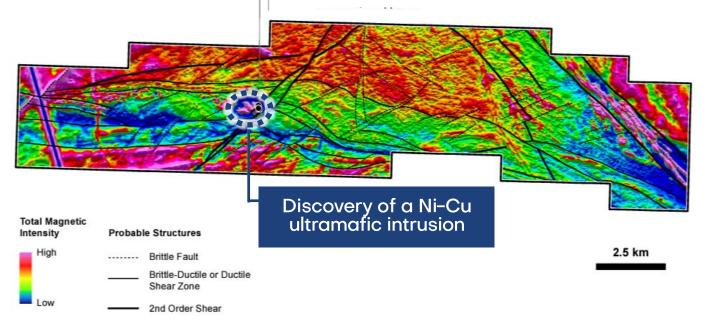
A SIGNIFICANT NICKEL-COPPER DISCOVERY IN QUEBEC

- ▲ 115 km² property on strike from Patwon Gold Zone
- Under option to Mont Royal Resources
 - ▲ \$4M in expenditures for initial 50%
 - ▲ \$3M in expenditures + PEA for 70%
- ▲ Operated by AZM

Exploration

- High grade Nickel-Copper massive sulphide discovery in maiden program:
 2.68% Ni, 1.30% Cu, 0.09% Co over 3.30 m
- Additional gold potential supported by till sampling program
- Drilling and prospecting program planned

2.68% Ni, 1.30% Cu, 0.09% Co over 3.3 m 1.16% Ni, 3.85% Cu over 0.8 m 0.29% Ni, 0.25% Cu over 18.0 m 0.27% Ni, 0.41% Cu over 15.75 m



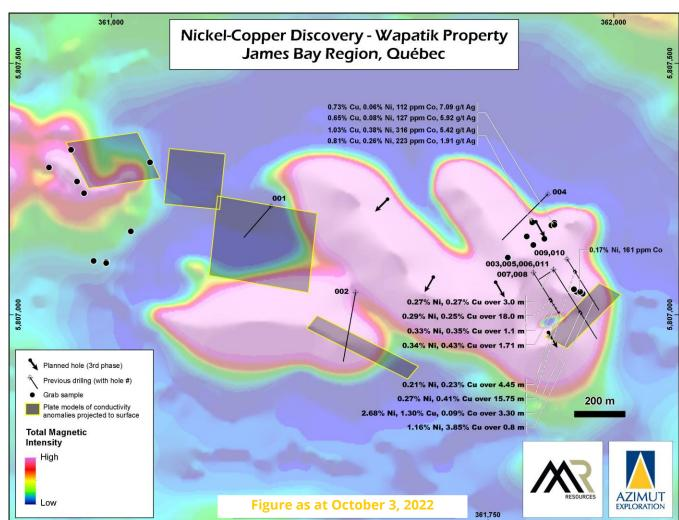


A Successful Maiden Drill Program

TESTING WELL-DEFINED CONDUCTORS

- Focused on conductors identified by an electromagnetic (SQUID) ground survey
- Significant nickel-copper discovery with one of the best results recorded in the James Bay region
- Mineralization is associated with an ultramafic intrusion and corresponds to an electromagnetic conductor with excellent chances for expansion
- Potential for sulphide accumulation at the bottom of the intrusion with an interpreted basin-shaped geometry, supported by 3D magnetic inversion modelling

1,100 m follow up drill program planned

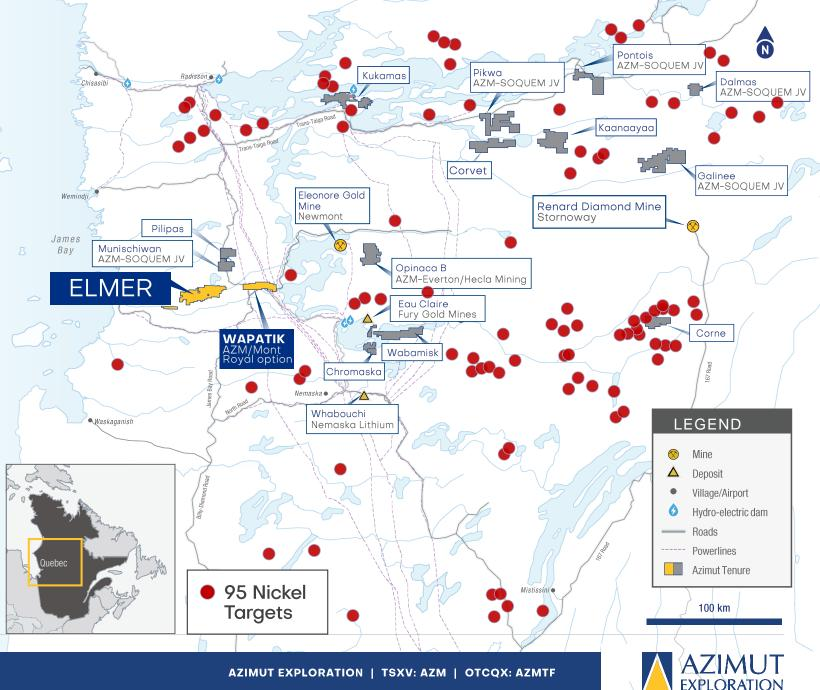




Newly Generated Nickel Targets

STRATEGIC AND PROSPECTIVE POSITIONING

- Strategic positioning on targets with nickel, copper, cobalt, and PGE potential
- ▲ Defined by Azimut's advanced processing of regional-scale data (AZtechMine[™])
- ▲ Kilometre-scale matic to ultramatic intrusions represent underexplored target type in the James Bay Region
- Energy transition provides long-term support for these commodities



21

Rex Trend: Giant Copper Footprint

UNLOCKING THE POTENTIAL OF A WORLD-CLASS TARGET

▲ 330 km x 30 – 50 km lake-bottom sediment anomaly

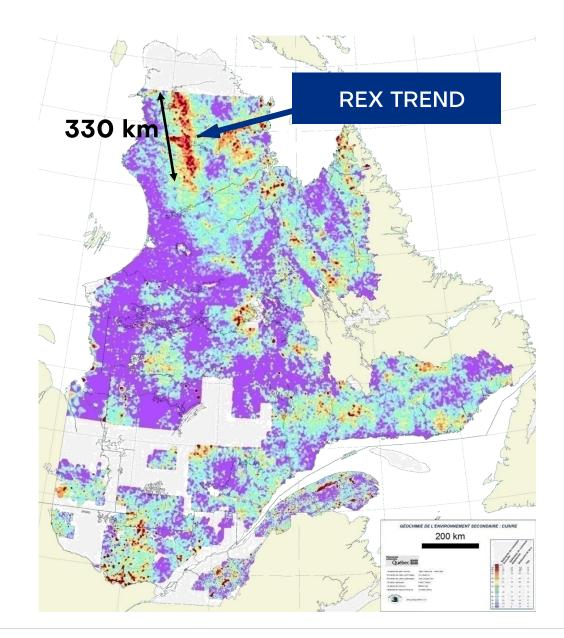
> 30 mineralized zones (Cu-Au)

Underexplored giant target for critical and strategic minerals: Cu, W, Sn, Bi, Be, Te, Re, In, REE

Potential for:

▲ IOCG

- ▲ Intrusion-related polymetallic systems
- 🔺 Cu-Au shear zone
- Au-bearing iron formation
- Carbonatite REE
- Strategic Alliance with SOQUEM





Summary

MULTIPLE CATALYSTS IN PLACE

Elmer Gold Project

Patwon Gold Zone

- Near surface expansion drilling
- ▲ Maiden resource estimate

Elmer Camp Scale Exploration

Strong potential for additional discoveries

Active Partnerships

Wapatik

▲ Follow up exploration drilling

Munischiwan

- ▲ Drilling program results
- Rex / Rex South
- ▲ District scale potential

Strong Project Pipeline

JBN

▲ Leading and strategic positioning for essential critical and strategic metals

New option and JV projects

▲ Low-cost exposure to potential new discoveries



Thank you! Merci! αd^cΓ^b Paia⁰dΓΩ²

Contact information

Jean-Marc Lulin President and CEO

+1 (450) 646-3015 info@azimut-exploration.com **Jonathan Rosset** VP Corporate Development

+1 (604) 202–7531 info@azimut-exploration.com



TSXV: AZM OTCQX: AZMTF

azimut-exploration.com

